
HEALTH AND SICKNESSES OF CHILDREN

21

WHAT TO DO TO PROTECT CHILDREN'S HEALTH



Chapters 11 and 12 tell more about the importance of nutritious food, cleanliness, and vaccination. Parents should read these chapters carefully and use them to help care for—and teach—their children. The main points are briefly repeated here.

Nutritious Food

It is important that children eat the most nutritious foods they can get, so that they grow well and do not get sick.

The best foods for children at different ages are:

- in the first 6 months: **breast milk** and nothing more.
- from 6 months to 1 year: breast milk and also other nutritious foods such as boiled cereals, mashed-up beans, eggs, meat, cooked fruits and vegetables.
- from 1 year on: the child should eat the same foods as adults—but more often. To the main food (rice, maize, wheat, potatoes, or cassava) add 'helper foods' as discussed in Chapter 11.
- ◆ Above all, children should get enough to eat—several times a day.
- ♦ All parents should watch for signs of malnutrition in their children and should give them the best food they can.

Cleanliness

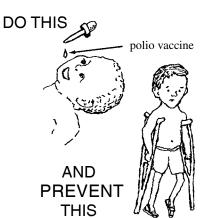
Children are more likely to be healthy if their village, their homes, and they themselves are kept clean. Follow the Guidelines of Cleanliness explained in Chapter 12. Teach children to follow them—and to understand their importance. Here the most important guidelines are repeated:

- Bathe children and change their clothes often.
- Teach children always to wash their hands when they get up in the morning, after they have a bowel movement, and before they eat or handle food.
- Make latrines or 'outhouses'—and teach children to use them.
- Where hookworm exists, do not let children go barefoot; use sandals or shoes.
- Teach children to brush their teeth; and do not give them a lot of candies, sweets, or carbonated drinks.
- Cut fingernails very short.
- Do not let children who are sick or have sores, scabies, lice, or ringworm sleep with other children or use the same clothing or towels.
- Treat children quickly for scabies, ringworm, intestinal worms, and other infections that spread easily from child to child.
- Do not let children put dirty things in their mouths or let dogs or cats lick their faces.
- · Keep pigs, dogs, and chickens out of the house.
- Use only pure, boiled, or filtered water for drinking. This is especially important for babies.
- Do not feed babies from 'baby bottles', because these are hard to keep clean and can cause illness. Feed babies with a cup and spoon.

Vaccinations

Vaccinations protect children against many of the most dangerous diseases of childhood—whooping cough, diphtheria, tetanus, polio, measles, and tuberculosis.

Children should be given the different vaccinations during the first months of life, as shown on page 147. Polio drops should be first given if possible at birth, but no later than 2 months of age, because the risk of developing infantile paralysis (polio) is highest in babies under 1 year old.



Important: For complete protection, the DPT (diphtheria, whooping cough, tetanus) and polio vaccines should be given once a month for 3 months and once again a year later.

Tetanus of the newborn can be prevented by vaccinating mothers against tetanus during pregnancy (see p. 250).

Be sure your children get all the vaccinations they need.

CHILDREN'S GROWTH—AND THE 'ROAD TO HEALTH'

A healthy child grows steadily. If he eats enough nutritious food, and has no serious illness, a child gains weight each month.

A child who grows well is healthy.



A child who gains weight more slowly than other children, stops gaining weight, or is losing weight is not healthy. He may not be eating enough or he may have a serious illness, or both.

A good way to check whether a child is healthy and is getting enough nutritious food is to weight him each month and see if he gains weight normally. If a monthly record of the child's weight is kept on a Child Health Chart, it is easy to see at a glance whether the child is gaining weight normally.

When used well, the charts tell mothers and health workers when a child is not growing normally, so they can take early action. They can make sure the child gets more to eat, and can check for and treat any illness the child may have.

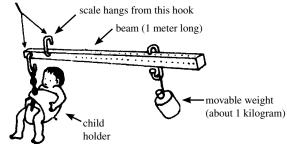
On the next page is a typical Child Health Chart showing the 'road to health'. This chart can be cut out and copied. Or larger, ready-made cards can be obtained (in English, French, Spanish, Portuguese, or Arabic) from Teaching Aids at Low Cost (TALC, see p. 431 for address). Similar charts are produced in local languages by the Health Departments in many countries.

It is a good idea for every mother to keep a Child Health Chart for each of her children under 5 years of age. If there is a health center or 'under-fives clinic' nearby, she should take her children, with their charts, to be weighed and to have a 'check-up' each month. The health worker can help explain the Chart and its use. To protect the Chart, keep it in a plastic envelope.

HOMEMADE BEAM SCALE

You can make a beam scale of dry wood or bamboo. Place all hooks as shown and hang scale. To make kg. marks on the beam, fill 2 plastic one-liter bottles with water. Place the first bottle where baby would hang. Hang the second bottle, and where beam balances, make the 1 kg. mark, and so on. With a ruler, measure the distance between the marks, and make marks for 200,400, 600, and 800 grams.

two hooks about 5 cm. apart



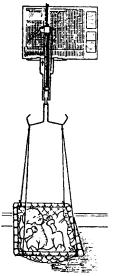
Weight is correct when beam stays horizontal.

DIRECT RECORDING SCALE

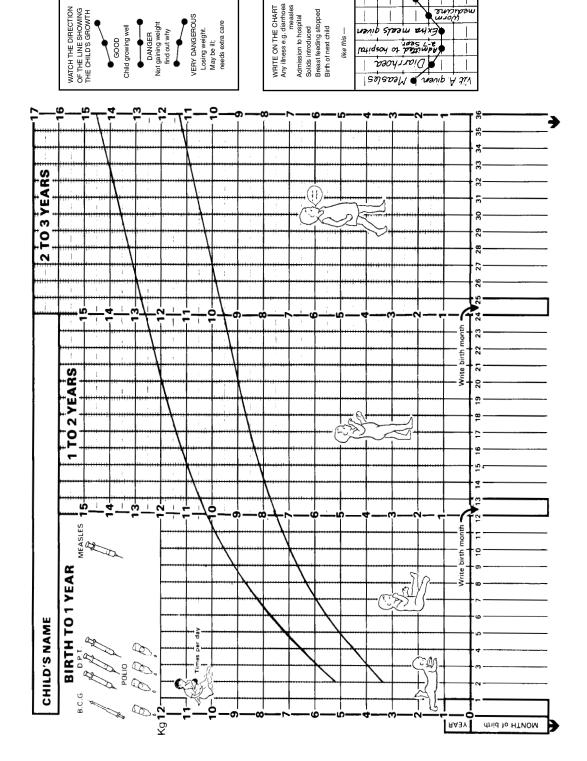
available from TALC (see p. 431)

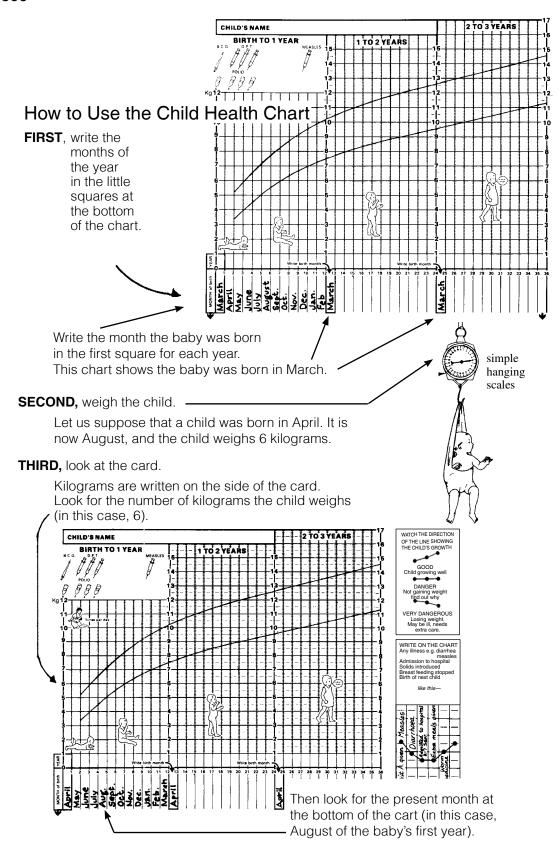
The growth chart slips in behind the scales so you can mark the child's weight directly onto the chart.

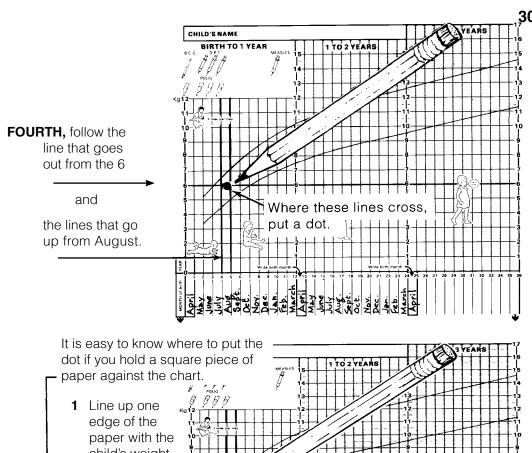
It is best to hang this and other scales close to the ground. A baby may be scared of hanging up high.

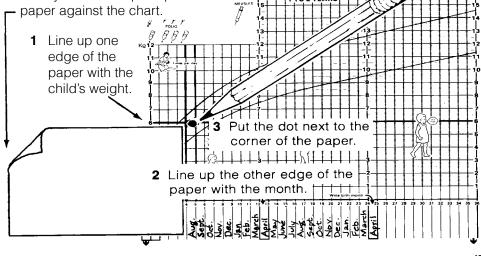


IMMUNISATIONS DATE GIVEN	вса	POLIO SECOND DOSE		BOY FIRST DOSE	DPT Whooping Cough	Tetanus THIRD DOSE		MOTHER'S LETANUS FIRST DOSE TOXOID (or one booster) SECOND DOSE	THIRD DOSE	ORAL REHYDRATION	DATES Taught		Date of visit	F TAKE CARE		y 668 y 688 y 688 y 688				NS, UK,	nded 1980
CHILD HEALTH CHART	CLINIC 1	CLINIC 2	CHILD'S	day month year	DATE day month year BIRTH OF BIRTH WEIGHT		NAME	CARETAKER IF NOT THE MOTHER	FATHER'S NAME	WHERE DOES THE CHILD LIVE?		How many children has the mother had?	CARD GIVEN AND MOTHER TAUGHT BY	ASK THE MOTHER ABOUT THESE REASONS FOR GIVING THE CHILD EXTRA CARE (make a circle round the right answer)	Was the baby less than 2.5 kg at birth	more family support. ers underweight. sons for taking extra	For example-tuberculosis or leprosy or social problems		Remember to discuss child spacing	chart produced by TALC P.O. BOX 49, ST. ALBANS, UK,	GROWTH CURVE Reference values WHO recommended 1980
	10	ر ا				2	12			.0	5	-		-9	6		8	4 TO 5 YEARS		48 50 52 54 56 58 60	
	19-	 2		<u></u>	_ &		1	<u> </u>		0_	6-	- & -		9	s—	4 —	м —	3 TO 4 YEARS		6 38 40 42 44 46 4	driid to HTNON





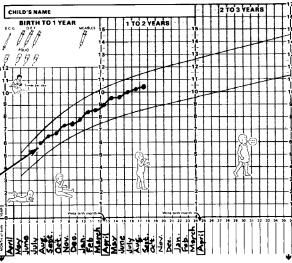


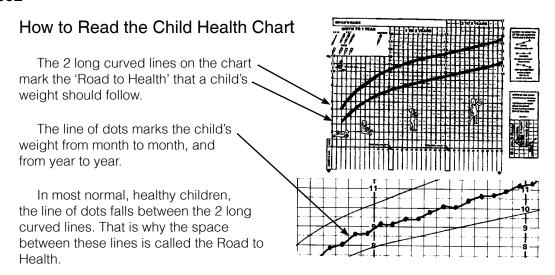


Each month weigh the child and put another dot on the chart.

If the child is healthy, each month the new dot will be higher on the chart than the last.

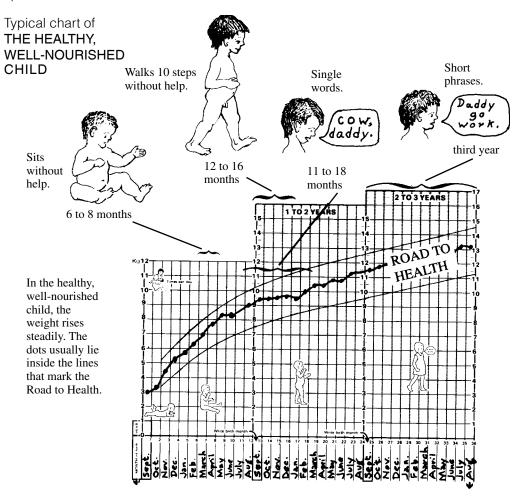
To see how well the child is growing, join the dots with lines.



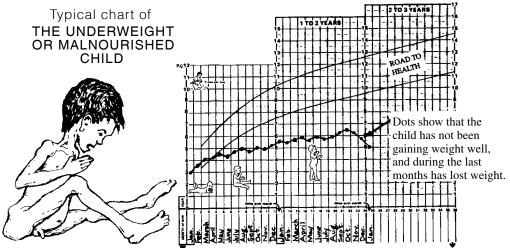


If the line of dots rises steadily, month after month, in the same direction as the long curved lines, this is also a sign that the child is healthy.

A healthy child who gets enough nourishing food usually begins to sit, walk, and speak at about the times shown here.



A malnourished, sickly child may have a chart like the one below. Notice that the line of dots (his weight) is below the Road to Health. The line of dots is also irregular and does not rise much. This shows the child is in danger.

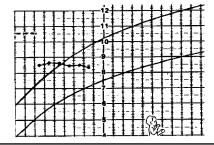


A child with a chart like the one above is seriously underweight. Perhaps he is not getting enough food. Or perhaps he has a disease like tuberculosis or malaria. Or both. He should be given **more energy-rich foods more often**. He should also be checked or tested for possible illnesses, and visit a health worker frequently until his chart shows he is gaining weight well.

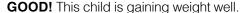
IMPORTANT: Watch the direction of the line of dots.

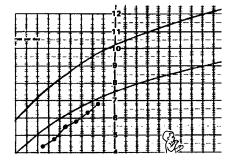
The direction of the line of dots tells more about the child's health than whether the dots are inside or below the two curved lines. For example:

DANGER! This child is not gaining weight.

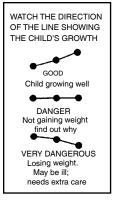


Although the dots for this child are within the curved lines. the child has not been gaining weight well for several months.

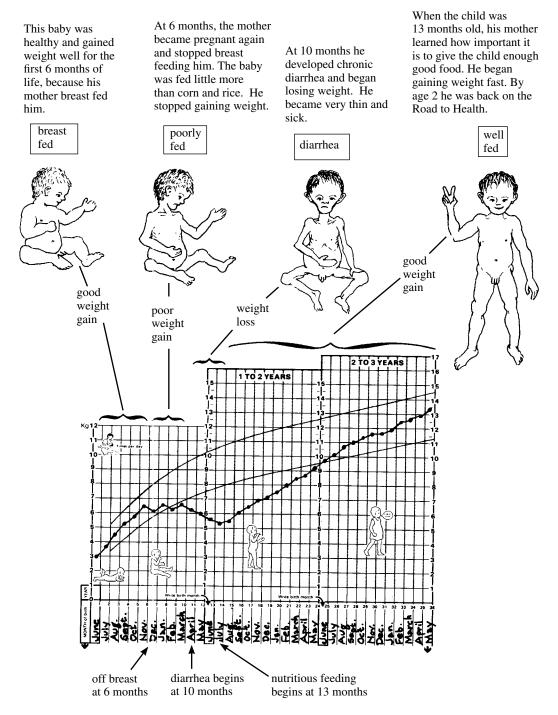




Although the dots for this child are below the 2 curved lines, their upward direction shows the child is growing well. Some children are naturally smaller than others. Perhaps this child's parents are also smaller than average.



A typical CHILD HEALTH CHART SHOWING A CHILD'S PROGRESS:



Child Health Charts are important. When used correctly, they help mothers know when their children need more nutritious food and special attention. They help health workers better understand the needs of the child and his family. They also let the mother know when she is doing a good job.

REVIEW OF CHILDREN'S HEALTH PROBLEMS DISCUSSED IN OTHER CHAPTERS

Many of the sicknesses discussed in other chapters of this book are found in children. Here some of the more frequent problems are reviewed in brief. For more information on each problem, see the pages indicated.

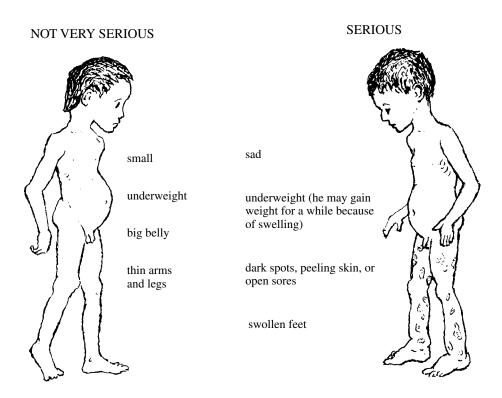
For special care and problems of newborn babies, see p. 270 to 275, and p. 405.

Remember: In children, sicknesses often become serious very quickly. An illness that takes days or weeks to severely harm or kill an adult may kill a small child in hours. So, it is important to **notice early signs of sickness and attend to them right away.**

Malnourished Children

Many children are malnourished because they do not get enough to eat. Or if they eat mainly foods with a lot of water and fiber in them, like cassava, taro root, or maize gruel, their bellies may get full before they get enough energy food for their bodies' needs. Also, some children may lack certain things in their food, like Vitamin A (see p. 226) or iodine (see p. 130). For a fuller discussion of the foods children need, read Chapter 11, especially pages 120 to 122.

THESE TWO CHILDREN ARE MALNOURISHED



Malnutrition may cause many different problems in children, including:

In mild cases:

- slower growth
- swollen belly
- ♦ thin body
- loss of appetite
- ♦ loss of energy
- paleness (anemia)
- desire to eat dirt (anemia)
- ♦ sores in corners of mouth
- frequent colds and other infections
- night blindness

In more serious cases:

- little or no weight gain
- swelling of feet (sometimes face also)
- dark spots, 'bruises', or open peeling sores
- thinness or loss of hair
- ♦ lack of desire to laugh or play
- sores inside mouth
- failure to develop normal intelligence
- ◆ 'dry eyes' (xerophthalmia)
- ♦ blindness (p. 226)

Severe forms of general malnutrition are 'dry malnutrition' or marasmus, and 'wet malnutrition' or kwashiorkor. Their causes and prevention are discussed on p. 112 and 113.

Signs of malnutrition are often first seen after an acute illness like diarrhea or measles. A child who is sick, or who is getting well after a sickness, has an even greater need for enough good food than a child who is well.

Prevent and treat malnutrition by giving your children ENOUGH TO EAT and by feeding them MORE OFTEN. Add some high energy food, such as oil or fat, to the main food the child eats. Also try to add some body-building and protective foods like beans, lentils, fruits, vegetables, and if possible, milk, eggs, fish or meat.

Diarrhea and Dysentery

(For more complete information see p. 153 to 160.)

The greatest danger to children with diarrhea is **dehydration**, or losing too much liquid from the body. The danger is even greater if the child is also vomiting. Give **Rehydration Drink** (p. 152). If the child is breast feeding, **continue giving breast milk**, but give Rehydration Drink also.

The second big danger to children with diarrhea is malnutrition. **Give the child nutritious food as soon as he will eat.**



Fever (see p. 75)

In small children, high fever (over 39°) can easily cause fits or damage the brain. To lower fever, **take the clothes off** the child. If she is crying and seems unhappy, give her **acetaminophen** (paracetamol) or ibuprofen in the right dosage (see p. 380), and give her lots of liquids. If she is very hot and shaky, **wet her with cool (not cold) water and fan her.**



Fits (Convulsions) (see p. 178)

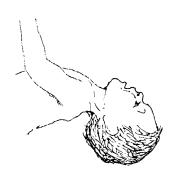
Common causes of fits or convulsions in children are high fever, dehydration, epilepsy, and meningitis. If fever is high, lower it rapidly (see p. 76). Check for signs of dehydration (p. 151) and meningitis (p. 185). Fits that come suddenly without fever or other signs



are probably epilepsy (p. 178), especially if the child seems well between them. Fits or spasms in which first the jaw and then the whole body become stiff may be tetanus (p. 182).

Meningitis (see p. 185)

This dangerous disease may come as a complication of measles, mumps, or another serious illness. Children of mothers who have tuberculosis may get tubercular meningitis. A very sick child who lies with his head tilted way back, whose neck is too stiff to bend forward, and whose body makes strange movements (fits) may have meningitis.



Anemia (see p. 124)

Common signs in children:

- pale, especially inside eyelids, gums, and fingernails
- · weak, tires easily
- likes to eat dirt

Common causes:

- diet poor in iron (p. 124)
- chronic gut infections (p. 145)
- hookworm (p. 142)
- malaria (p. 186)

Prevention and Treatment:

- Eat iron-rich foods like meat and eggs. Beans, lentils, groundnuts (peanuts), and dark green vegetables also have some iron.
- ◆ Treat the cause of anemia—and do not go barefoot if hookworm is common.
- ◆ If you suspect hookworm, a health worker may be able to look at the child's stools under a microscope. If hookworm eggs are found, treat for hookworm (p. 374 to 376).
- If necessary, give iron salts by mouth (ferrous sulfate, p. 393).

CAUTION: Do not give iron tablets to a baby or small child. They could poison her. Instead, give iron as a liquid. Or crush a tablet into powder and mix it with food.

Worms and Other Parasites of the Gut (see p. 140)

If one child in the family has worms, all the family should be treated. To prevent worm infections, children should:

- Observe the Guidelines of Cleanliness (p. 133).
- Use latrines.
- Never go barefoot.
- Never eat raw or partly raw meat or fish.
- Drink only boiled or pure water.

Skin Problems (see Chapter 15)

Those most common in children include:

- scabies (p. 199)
- infected sores and impetigo (p. 201 and 202)
- ringworm and other fungus infections (p. 205)

To prevent skin problems, observe the Guidelines of Cleanliness (p. 133).

- Bathe and delouse children often.
- ◆ Control bedbugs, lice, and scabies.
- Do not let children with scabies, lice, ringworm, or infected sores play or sleep together with other children. Treat them early.



Pink Eye (Conjunctivitis) (see p. 219)

Wipe the eyelids clean with a clean wet cloth several times a day. Put an antibiotic eye ointment (p. 379) **inside** the eyelids 4 times a day. Do not let a child with pink eye play or sleep with others. If he does not get well in a few days, see a health worker.



Colds and the 'Flu' (see p. 163)

The common cold, with runny nose, mild fever, cough, often sore throat, and sometimes diarrhea is a frequent but not a serious problem in children.

Treat with lots of liquids. Give acetaminophen or perhaps aspirin (see p. 379). Let children who want to stay in bed do so. Good food and lots of fruit help children avoid colds and get well quickly.

Penicillin, tetracycline, and other antibiotics do no good for the common cold or 'flu'. Injections are not needed for colds.

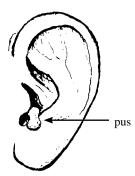
If a child with a cold becomes very ill, with high fever and shallow, rapid breathing, he may be getting **pneumonia** (see p. 171), and antibiotics should be given. Also watch for an ear infection (next page) or 'strep throat' (p. 310).



HEALTH PROBLEMS OF CHILDREN NOT DISCUSSED IN OTHER CHAPTERS

Earache and Ear Infections

Ear infections are common in small children. The infection often begins after a few days with a cold or a stuffy or plugged nose. The fever may rise, and the child often cries or rubs the side of his head. Sometimes pus can be seen in the ear. In small children an ear infection sometimes causes vomiting or diarrhea. So when a child has diarrhea and fever be sure to check his ears.



Treatment:

- It is important to treat ear infections early. Give an antibiotic like penicillin
 (p. 351) or cotrimoxazole (p. 358). In children under 3 years of age, ampicillin
 (p. 353) often works better. Give acetaminophen (p. 380) for pain. Aspirin also
 works but is less safe (see p. 379).
- Carefully clean pus out of the ear with cotton, but do not put a plug of cotton, a stick, leaves, or anything else in the ear.
- Children with pus coming from an ear should bathe regularly but should not swim or dive for at least 2 weeks after they are well.

Prevention:

- Teach children to wipe but **not** to blow their noses when they have a cold.
- Do not bottle feed babies—or if you do, do not let baby feed lying on his back, as the milk can go up his nose and lead to an ear infection.
- When children's noses are plugged up, use salt drops and suck the mucus out of the nose as described on p. 164.

Infection in the ear canal:

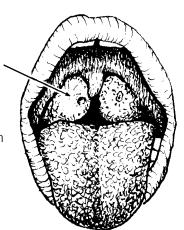
To find out whether the canal or tube going into the ear is infected, gently pull the ear. If this causes pain, the canal is infected. Put drops of water with vinegar in the ear 3 or 4 times a day. (Mix 1 spoon of vinegar with 1 spoon of boiled water.) If there is fever or pus, also use an antibiotic.

Sore Throat and Inflamed Tonsils

These problems often begin with the common cold. The throat may be red and hurt when the child swallows. The tonsils (two lymph nodes seen as lumps on each side at the back of the throat) may become large and painful or drain pus. Fever may reach 40°.

Treatment:

- Gargle with warm salt water (1 teaspoon of salt in a glass of water).
- Take acetaminophen or aspirin for pain.
- If pain and fever come on suddenly or continue for more than 3 days, see the following page.



Sore throat and the danger of rheumatic fever:

For the sore throat that often comes with the common cold or flu, antibiotics should usually not be used and will do no good. Treat with gargles and acetaminophen (or aspirin).

However, one kind of sore throat—called **strep throat**—should be treated with penicillin. It is most common in children and young adults. It usually begins suddenly with severe sore throat and high fever, often without signs of a cold or cough. The back of the mouth and tonsils become very red, and the lymph nodes under the jaw or in the neck may become swollen and tender.

Give penicillin (p. 351) for 10 days. If penicillin is given early and continued for 10 days, there is less danger of getting rheumatic fever. A child with strep throat should eat and sleep far apart from others, to prevent their getting it also.

Rheumatic Fever

This is a disease of children and young adults. It usually begins 1 to 3 weeks after the person has had a strep throat (see above).

Principal signs (usually only some of these signs are present):

- fever
- joint pain, especially in the wrists and ankles, later the knees and elbows. Joints become swollen, and often hot and red.
- curved red lines or lumps under the skin
- in more serious cases, weakness, shortness of breath, and perhaps heart pain



Treatment:

- ◆ If you suspect rheumatic fever, see a health worker. There is a risk that the heart may become damaged.
- ◆ Take aspirin in large doses (p. 380). A 12-year-old can take up to 2 or 3 tablets of 300 mg. 6 times a day. Take them together with milk or food to avoid stomach pain. If the ears begin to ring, take less.
- ♦ Give penicillin (see p. 351).

Prevention:

- ◆ To prevent rheumatic fever, treat 'strep throat' early with penicillin—for 10 days.
- ◆ To prevent return of rheumatic fever, and added heart damage, a child who has once had rheumatic fever should take penicillin for 10 days at the first sign of a sore throat. If he already shows signs of heart damage, he should take penicillin on a regular basis or have monthly injections of benzathine penicillin (p. 353) perhaps for the rest of his life. Follow the advice of an experienced health worker or doctor.

INFECTIOUS DISEASES OF CHILDHOOD

Chickenpox

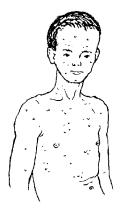
This mild virus infection begins 2 to 3 weeks after a child is exposed to another child who has the disease.







spots. blisters, and scabs



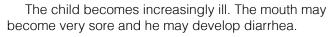
First many small, red, itchy spots appear. These turn into little pimples or blisters that pop and finally form scabs. Usually they begin on the body, and later on the face, arms, and legs. There may be spots, blisters, and scabs, all at the same time. Fever is usually mild.

Treatment:

The infection usually goes away in a week. Bathe the child daily with soap and warm water. To calm itching, apply cool cloths soaked in water from boiled and strained oatmeal. Cut fingernails very short. If the scabs get infected, keep them clean. Apply hot, wet compresses, and put an antibiotic ointment on them. Try to keep the child from scratching.

Measles

This severe virus infection is **especially dangerous in children** who are **poorly nourished** or have **tuberculosis**. Ten days after being near a person with measles, it begins with signs of a cold—fever, runny nose, red sore eyes, and cough.





After 2 or 3 days a few tiny white spots like salt grains appear in the mouth. A day or 2 later the rash appears—first behind the ears and on the neck, then on the face and body, and last on the arms and legs. After the rash appears, the child usually begins to get better. The rash lasts about 5 days. Sometimes there are scattered black spots caused by bleeding into the skin ('black measles'). This means the attack is very severe. Get medical help.

Treatment:

- ◆ The child should stay in bed, drink lots of liquids, and be given nutritious food. If she cannot swallow solid food, give her liquids like soup. If a baby cannot breast feed, give breast milk in a spoon (see p. 120).
- ◆ If possible, give vitamin A to prevent eye damage (p. 392).
- For fever and discomfort, give acetaminophen (or ibuprofen).
- ◆ If earache develops, give an antibiotic (p. 351).
- ♦ If signs of pneumonia, meningitis, or severe pain in the ear or stomach develop, get medical help.
- If the child has diarrhea, give Rehydration Drink (p. 152).

Prevention of measles:

Children with measles should keep far away from other children, even from brothers and sisters. Especially try to protect children who are poorly nourished or who have tuberculosis or other chronic illnesses. Children from other families should not go into a house where there is measles. If children in a family where there is measles have not yet had measles themselves, they should not go to school or into stores or other public places for 10 days.

To prevent measles from killing children, make sure all children are well-nourished. Have your children vaccinated against measles when they are 12 to 15 months of age.

German Measles

German measles are not as severe as regular measles. They last 3 or 4 days. The rash is mild. Often the lymph nodes on the back of the head and neck become swollen and tender.

The child should stay in bed and take acetaminophen or ibuprofen if necessary.

Women who get German measles in the first 3 months of pregnancy may give birth to a child with a disability. For this reason, **pregnant women** who have not yet had German measles—or are not sure—**should keep far away** from children who have this kind of measles. Girls or women who are not pregnant can try to catch German measles before they get pregnant. Vaccine exists for German measles, but is not often available.

Mumps

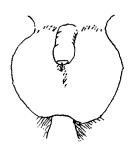
The first symptoms begin 2 or 3 weeks after being exposed to someone with mumps.

Mumps begin with fever and pain on opening the mouth or eating. In 2 days, a soft swelling appears below the ears at the angle of the jaw. Often it comes first on one side, and later on the other side.



Treatment:

The swelling goes away by itself in about 10 days, without need for medicine. Acetaminophen or ibuprofen can be taken for pain and fever. Feed the child soft, nourishing foods and keep his mouth clean.



Complications:

In adults and children over 11 years of age, after the first week there may be pain in the belly or a painful swelling of the testicles in men. Persons with such swelling should stay quiet and put ice packs or cold wet cloths on the swellen parts to help reduce the pain and swelling.

If signs of meningitis appear, get medical help (p. 185).

Whooping Cough

Whooping cough begins a week or two after being exposed to a child who has it. It starts like a cold with fever, a runny nose, and cough.

Two weeks later, the whoop begins. The child coughs rapidly many times without taking a breath, until she coughs up a plug of sticky mucus, and the air rushes back into her lungs with a loud whoop. While she is coughing, her lips and nails may turn blue for lack of air. After the whoop, she may vomit. Between coughing spells the child seems fairly healthy.

Whooping cough often lasts 3 months or more.



Whooping cough is **especially dangerous in babies** under 1 year of age, so vaccinate children early. Small babies do not develop the typical whoop so it is hard to be sure if they have whooping cough or not. If a baby gets fits of coughing and swollen or puffy eyes when there are cases of whooping cough in your area, treat her for whooping cough **at once.**

Treatment:

- Antibiotics are helpful only in the early stage of whooping cough, before the whoop begins. Use erythromycin (p. 355) or ampicillin (p. 353). Chloramphenicol also helps but is more risky. For the dosage for babies, see p. 358. It is especially important to treat babies under 6 months at the first sign.
- ♦ In severe cases of whooping cough, phenobarbital (p. 389) may help, especially if the cough does not let the child sleep or causes convulsions.
- ♦ If the baby stops breathing after a cough, turn her over and pull the sticky mucus from her mouth with your finger. Then slap her on the back with the flat of your hand.
- ◆ To avoid weight loss and malnutrition, be sure the child gets enough nutritious food. Have her eat and drink shortly after she vomits.

Complications:

A bright red hemorrhage (bleeding) inside the white of the eyes may be caused by the coughing. No treatment is necessary (see p. 224). If fits or signs of pneumonia develop (p. 171), get medical help.

Protect all children against whooping cough. See that they are vaccinated at 2, 4, and 6 months of age.

Diphtheria

This begins like a cold with fever, headache, and sore throat. A yellow-gray coating or membrane may form in the back of the throat, and sometimes in the nose and on the lips. The child's neck may become swollen. His breath smells very bad.



If you suspect that a child has diphtheria:

- ◆ Put him to bed in a room separate from other persons.
- Get medical help quickly. There is special antitoxin for diphtheria.
- Give penicillin, 1 tablet of 400,000 units, 3 times a day for older children.
- ♦ Have him gargle warm water with a little salt.
- ◆ Have him breathe hot water vapors often or continually (p. 168).
- ♦ If the child begins to choke and turn blue, try to remove the membrane from his throat using a cloth wrapped around your finger.

Diphtheria is a dangerous disease that can easily be prevented with the DPT vaccine. **Be sure your children are vaccinated.**

Infantile Paralysis (Polio, Poliomyelitis)

Polio is most common in children under 2 years of age. It is caused by a virus infection similar to a cold, often with fever, vomiting, diarrhea, and sore muscles. Usually the child gets completely well in a few days. But sometimes a part of the body becomes weak or paralyzed. Most often this happens to one or both legs. In time, the weak limb becomes thin and does not grow as fast as the other one.

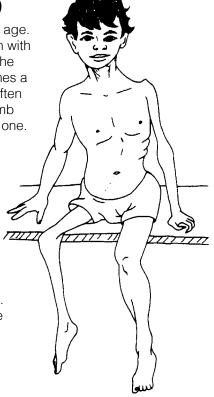
Treatment:

Once the disease has begun, no medicine will correct the paralysis. (However, sometimes part or all of the lost strength slowly returns.) Antibiotics do not help. For early treatment, calm the pain with acetaminophen or ibuprofen and put hot soaks on painful muscles. Position the child to be comfortable and avoid contractures. Gently straighten his arms and legs so that the child lies as straight as possible. Put cushions under his knees, if necessary to reduce pain, but try to keep his knees straight.

Prevention:

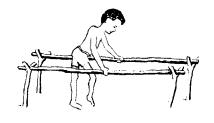
- Vaccination against polio is the best protection (see p. 147).
- ◆ Do not give injections of any medicine to a child if you think his signs of a cold or fever, might be caused by the polio virus. Although it happens only rarely, the irritation caused by an injection could turn a mild case of polio without paralysis into a severe case, with paralysis. Never inject children with any medicine unless it is absolutely necessary.
- ♦ Breast feed your baby as long as possible. Breast milk protects your baby against infections, including polio.

Vaccinate all children against polio, with 'polio drops' in the mouth at 2, 4, AND 6 months of age.



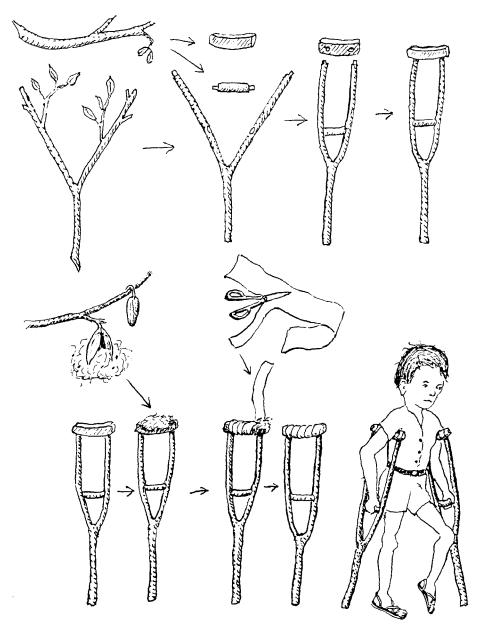
A child who has been paralyzed by polio should eat nutritious food and do exercises to strengthen remaining muscles.

Help the child learn to walk as best he can. Fix 2 poles for support, like these, and later make him some crutches. Leg braces (calipers), crutches, and other aids may help the child to move better and may prevent deformities.



For more information on polio and other childhood disabilities, see *Disabled Village Children*, also published by Hesperian.

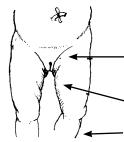
HOW TO MAKE SIMPLE CRUTCHES



PROBLEMS CHILDREN ARE BORN WITH

Dislocated Hip

Some children are born with a dislocated hip—the leg has slipped out of its joint in the hip bone. Early care can prevent lasting harm and a limp. So babies should be checked for possible hip dislocation at about 10 days after birth.



1. Compare the 2 legs. If one hip is dislocated, that side may show:

The upper leg partly covers this part of the body on the dislocated side

There are fewer folds here.

The leg seems shorter or turns out at a strange angle.

2. Hold both legs with the knees doubled, like this.



and open them wide like this.



If one leg stops early or makes a jump or click when you open it wide, the hip is dislocated.

Treatment:

Keep the baby with her knees high and wide apart:



or by pinning her legs like this (when the baby sleeps),



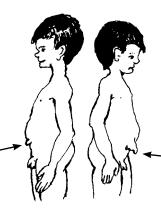
or by doing this.



In places where babies are traditionally carried with their legs spread on the woman's hips, often no other treatment is necessary.

Umbilical Hernia (Belly Button that Sticks Out)

A belly button that sticks out like this is no problem. No medicine or treatment is needed. Tying a tight cloth or 'belly band' around the belly will not help.



Even a big umbilical hernia like this one is not dangerous and will often go away by itself. If is is still there after age 5, an operation may be needed. Get medical advice.

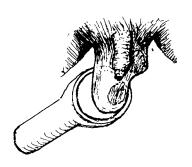
A 'Swollen Testicle' (Hydrocele or Hernia)

If a baby's *scrotum*, or bag that holds his testicles, is swollen on one side, this is usually because it is filled with liquid (a hydrocele) or because a loop of gut has slipped into it (a hernia).

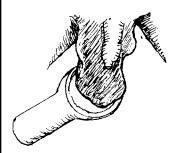
To find out which is the cause, shine a light through the swelling.



If light shines through easily, it is probably a **hydrocele**.



A hydrocele usually goes away in time, without treatment. If it lasts more than a year, get medical advice. If light does not shine through, and if the swelling gets bigger when the baby coughs or cries, it is a **hernia**.



A hernia needs surgery (see p. 177).

Sometimes the **hernia** causes a swelling above and to one side of the baby's scrotum, not in it.



You can tell this from a swollen lymph node (p. 88) because the hernia swells when the baby cries or is held upright and disappears when he lies quietly.

MENTALLY SLOW, DEAF, OR DEFORMED CHILDREN

Sometimes parents will have a child who is born deaf, mentally *retarded* (slow), or with *birth defects* (something wrong with part of his body). Often no reason can be found. No one should be blamed. Often it just seems to happen by chance.

However, certain things greatly increase the chance of birth defects. A baby is less likely to have something wrong if parents take certain precautions.

1. **Lack of nutritious food** during pregnancy can cause mental slowness or birth defects in babies.

To have healthy babies, pregnant women must eat enough nutritious food (see p. 110).

2. **Lack of iodine** in a pregnant woman's diet can cause *cretinism* in her baby. The baby's face is puffy, and he looks dull. His skin and eyes may remain yellow (jaundiced) for a long time after he is born. His tongue hangs out, and his forehead may be hairy. He is weak, feeds poorly, cries little, and sleeps a lot. He is retarded, may be deaf, and usually has an umbilical hernia. He will begin to walk and talk later than normal babies.

To help prevent cretinism, pregnant women should use iodized salt instead of ordinary salt (see p. 130).

If you suspect your baby may have cretinism, take him to a health worker or doctor at once. The sooner he gets special medicine (thyroid) the more normal he will be.

- 3. **Smoking or drinking** of alcoholic drinks during pregnancy causes babies to be born small or to have other problems (see p. 149). **Do not drink or smoke—especially during pregnancy.**
- 4. **After age 35,** there is more chance that a mother will have a child with defects. *Mongolism* or Down disease, which looks somewhat like cretinism, is more likely to occur in babies of older mothers.

It is wise to plan your family so as to have no more children after age 35 (see Chapter 20).

- 5. Many medicines can harm the baby developing inside a pregnant mother. Use as little medicine as possible during pregnancy—and only those known to be safe.
- 6. When parents are blood relatives (cousins, for instance), there is a higher chance that their children will have birth defects or mental slowness. Cross-eyes, extra fingers or toes, club feet, hare lip, and cleft palate are common defects.

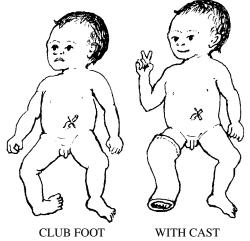
To lower the chance of these and other problems, do not marry a close relative. And if you have more than one child with a birth defect, consider not having more children (see Family Planning, Chapter 20).

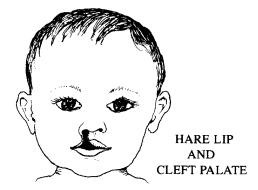
If your child is born with a birth defect, take him to a health center. Often something can be done.

- ♦ For cross-eyes, see p. 225.
- If an extra finger or toe is very small with no bone in it, tie a string around it very tightly. It will dry up and fall off. If it is larger or has bone in it, either leave it or have it taken off by surgery.
- If a newborn baby's feet are turned inward or have the wrong shape (clubbed), try to bend them to normal shape. If you can do this easily, repeat this several times each day. The feet (or foot) should slowly grow to be normal.

If you cannot bend the baby's feet to normal, take him **at once** to a health center where his feet can be strapped in a correct position or put in casts. For the best results, it is important to **do this within 2 days after birth.**

◆ If a baby's lip or the top of his mouth (palate) is divided (cleft), he may have trouble breast feeding and need to be fed with a spoon or dropper. With surgery, his lip and palate can be made to look almost normal. The best age for surgery is usually at 4 to 6 months for the lip, and at 18 months for the palate.



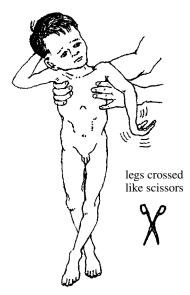


7. **Difficulties before and during birth** sometimes result in **brain damage** that causes a child to be **spastic** or have **fits**. The chance of damage is greater if at birth the baby is slow to breathe, or if the midwife injected the mother with an oxytocic (medicine to speed up the birth or to 'give force' to the mother, p. 266) before the baby was born.

Be careful in your choice of a midwife—and do not let your midwife use an oxytocic before the baby is born.

For more information on children with birth defects, see *Disabled Village Children*, Chapter 12.

The Spastic Child (Cerebral Palsy)



A child who is spastic has tight, stiff muscles that he controls poorly. His face, neck, or body may twist, and his movements may be jerky. Often the tight muscles on the inside of his legs cause them to cross like scissors.

At birth the child may seem normal or perhaps floppy. The stiffness comes as he gets older. He may or may not be mentally slow.

The brain damage that causes cerebral palsy often results from brain damage at birth (when the baby does not breathe soon enough) or from meningitis in early childhood.

There are no medicines that cure the brain damage that makes a child spastic. But the child needs special care. To help prevent tightening of muscles in the legs or in a foot, straighten and bend them **very slowly** several times a day.

Help the child learn to roll over, sit, stand—and if possible to walk (as on p. 314). Encourage him to use both his mind and body as much as he can (see p. 322). Even if he has trouble with speaking he may have a good mind and be able to learn many skills if given a chance. **Help him to help himself.**

For more information on cerebral palsy, see *Disabled Village Children*, Chapter 9.

TO HELP PREVENT MENTAL RETARDATION OR BIRTH DEFECTS IN HER CHILD, A WOMAN SHOULD DO THESE THINGS:

- 1. Do not marry a cousin or other close relative.
- 2. Eat as well as possible during pregnancy: as much beans, fruit, vegetables, meat, eggs, and milk products as you can.
- 3. Use iodized salt instead of regular salt, especially during pregnancy.
- 4. Do not smoke or drink during pregnancy (see p. 149).
- 5. While pregnant, avoid medicines whenever possible—use only those known to be safe.
- 6. While pregnant, keep away from persons with German measles.
- 7. Be careful in the selection of a midwife—and do not let the midwife use an oxytocic before the child is born (see p. 266).
- 8. Do not have more children if you have more than one child with the same birth defect (see Family Planning, p. 283).
- 9. Consider not having more children after age 35.

Retardation in the First Months of Life

Some children who are born healthy do not grow well. Their minds and bodies are slow to develop because they do not eat enough nutritious food. During the first few months of life the brain develops more rapidly than at any other time. For this reason the nutrition of the newborn is of great importance. Breast milk is the best food for a baby (see The Best Diet for Babies, p. 120).

Sickle Cell Disease (Sickle Cell Anemia)

Some children of African origin (or less often from India) are born with a 'weakness of the blood', called sickle cell disease. This disease is passed on from the parents, who often do not know they carry the 'sickle cell' trait. The baby may appear normal for 6 months, then signs may begin to appear.

Signs:

- fever and crying
- occasional swelling of the feet and fingers which lasts for 1 or 2 weeks
- big belly that feels hard at the top
- anemia, and sometimes yellow color in the eyes (jaundice)
- child frequently sick (cough, malaria, diarrhea)
- child grows slowly
- by age 2, bony bumps may appear on the head ('bossing')



Malaria or other infections can bring on a 'sickle cell crisis' with high fever and severe pain in the arms, legs, or belly. Anemia becomes much worse. Swellings on the bones may discharge pus. The child may die.

Treatment:

There is no way to change the weakness in the blood. Protect the child from malaria and other diseases and infections that can bring on a 'crisis'. Take the child for regular monthly visits to a health worker for an examination and medicines.

- ◆ Malaria. In areas where malaria is common, the child should have regular malaria medicines to help prevent the disease (see p. 365). Add to this a daily dose of folic acid (p. 393) to help build up the blood. Iron medicine (ferrous sulfate) is not usually necessary.
- ◆ Infections. The child should be vaccinated against measles, whooping cough, and tuberculosis at the earliest recommended time. If the child shows signs of fever, cough, diarrhea, passing urine too often, or pains in the belly, legs or arms, take him to a health worker as soon as possible. Antibiotics may be necessary. Give plenty of water to drink, and acetaminophen (p. 380) for pain in the bones.
- ◆ Avoid exposure to cold. Keep warm with a blanket at night when necessary. Use a foam mattress if possible.

HELPING CHILDREN LEARN

As a child grows, she learns partly from what she is taught. Knowledge and skills she learns in school may help her to understand and do more later. School can be important.

But a child does much of her learning at home or in the forest or fields. She learns by watching, listening, and trying for herself what she sees others do. She learns not so much from what people tell her, as from how she sees them act. Some of the most important things a child can learn—such as kindness, responsibility, and sharing—can be taught only by setting a good example.

A child learns through adventure. She needs to learn how to do things for herself, even though she makes mistakes. When she is very young, protect a child from danger. But as she grows, help her learn to care for herself. Give her some responsibility. Respect her judgment, even if it differs from your own.

When a child is young, she thinks mostly of filling only her own needs. Later, she discovers the deeper pleasure of helping and doing things for others. Welcome the help of children and let them know how much it means.

Children who are not afraid ask many questions. If parents, teachers, and others take the time to answer their questions clearly and honestly—and to say they do not know when they do not—a child will keep asking questions, and as she grows may look for ways to make her surroundings or her village a better place to live.

Some of the best ideas for helping children learn and become involved in community health care have been developed through the Child-to-Child program. This is described in *Helping Health Workers Learn*, Chapter 24.



Or write to:

The Child-to-Child Trust Institute of Education 20 Bedford Way London WC1H 0AL England

Fax: +44 (0) 207-612-6645 E-mail: ccenquiries@ioe.ac.uk www.child-to-child.org